Competition and Progress Awards Regulations of Dogdancing in the Czech Republic



Content

1	General regulations	
1.1	Definition of terms	4
1.2	Definition of dog's movement	4
1.2.1	Walk	4
1.2.2	Pace	4
1.2.3	Trot	4
1.2.4	Canter	5
1.2.5	Gallop	5
1.3	Conditions and requirements for dogs and handlers at dogdancing events	5
1.4	Judges	
1.5	Organiser	
1.6	Performance ring	
1.7	Dogdancing routines	
1.8	Accessories of the dog, handler and props	
1.9	Record book	
1.10	Points evaluation	
1.11	Elimination	
1.12	Aggressive behaviour	
2	Dogdancing competitions	
2.1	Dogdancing competition classes.	
2.2	Division Heelwork to Music (HtM)	
2.3	Division Freestyle (F)	
2.4	Non-official categories	
3	Progress Awards - General regulations	
3.1	Titles given in Progress Awards	
4	Progress Awards Division MD – Musical Dressage	
4.1	MD 1 (Musical Dressage 1st level)	
4.1.1	Content	
4.1.1	Comments on execution of the Progress Award	
4.1.2	Evaluation	
4.1.3	MD 2 (Musical Dressage 2nd level)	
4.2 4.2.1	Content	
4.2.1	Comments on execution of the Progress Award	
4.2.2 4.2.3	Evaluation	
4.3 4.3.1	MD 3 (Musical Dressage 3rd level)	
-	Content	
4.3.2	Comments on execution of the Progress Award	
4.3.3	Evaluation	
5	Progress Awards Division HtM – Heelwork to Music	
5.1	HtM 1 (Heelwork to Music 1st level)	
5.1.1	Content	
5.1.2	Comments on execution of the Progress Award	
5.1.3	Evaluation	
5.2	HtM 2 (Heelwork to Music 2nd level)	
5.2.1	Content	
5.2.2	Comments on execution of the Progress Award	
5.2.3	Evaluation	
5.3	HtM 3 (Heelwork to Music 3rd level)	
5.3.1	Content	
5.3.2	Comments on execution of the Progress Award	
5.3.3	Evaluation	
6	Progress Awards Division F – Freestyle	
6.1	F 1 (Freestyle 1st level)	
6.1.1	Content	
6.1.2	Comments on execution of the Progress Award	20

6.1.3	Evaluation	20
6.2	F 2 (Freestyle 2nd level)	20
6.2.1	Content	20
6.2.2	Comments on execution of the Progress Award	20
6.2.3	Evaluation	21
6.3	F 3 (Freestyle 3rd level)	21
6.3.1	Content	21
6.3.2	Comments on execution of the Progress Award	21
6.3.3	Evaluation	22
7	Progress Awards Division DwD – Dances with Dogs	23
7.1	DwD 1 (Dances with Dogs 1st level)	23
7.1.1	Content	23
7.1.2	Comments on execution of the Progress Award	23
7.1.3	Evaluation	23
7.2	DwD 2 (Dances with Dogs 2nd level)	23
7.2.1	Content	23
7.2.2	Comments on execution of the Progress Award	23
7.2.3	Evaluation	24
7.3	DwD 3 (Dances with Dogs 3rd level)	24
7.3.1	Content	24
7.3.2	Comments on execution of the Progress Award	24
7.3.3	Evaluation	25
8	Appendix	26
9	Synchronised moves	29
10	Closing remarks	30

1 General regulations

1.1 Definition of terms

• *Dogdancing* - a cynology sport in which a dog is led by a handler and performs learned moves to the rhythm of music

- *DDCCR* Dogdancing Club Czech Republic
- Event Progress Awards or Competition organised by DDCCR
- Team dog and its handler with the Record Book
- Identification a process which leads to the determination of a dog's identity

• *Dog's identity* – a number of a microchip or a tattooed number, same as the number of a microchip or a tattooed number in FCI pedigree or in the Register of dogs without proven parentage

- FCI pedigree pedigree issued by canine organisation FCI
- Routine a performance prepared with music
- *Divisions* categories of routines according to their style; in dogdancing, we distinguish 4 Progress Awards divisions: Musical Dressage (MD),

Heelwork to Music (HtM),

Freestyle (F) and

Dances with Dogs (DwD)

2 Competition divisions: Heelwork to Music and

Freestyle

- Progress Awards levels 1, 2, 3 in all categories. The team begins with the level 1.
- Competition Classes Beginners and Advanced
- *Progress Award* routine composed of required elements according to the given division and category, performed in the rhythm of music in non-competitive atmosphere
- *Competition* a competition routine performed in the rhythm of music in the given division and category
- *Ring* bordered area in which the dogdancing routines are performed
- *Heelwork* dog moves in heel positions up to 2 meters from the handler (in 10 positions, see appendix)

• *Freestyle* – dog and the handler perform any moves in any position, in accordance with the dogs physical abilities

• *Heel position* - a position of the dog (see appendix)

• Free close position - when the dog is 1,5 m away from the handler or less and it isn't in any heel position

- *Free distant position* when the dog is more then 1,5 m away from the handler
- Arbitrary position the dog may be in any position relative to the handler

• Moving forward - the handler must go straight, if the space allows, he must not walk in a circle

1.2 Definition of dog's movement

1.2.1 Walk

The slowest movement of the dog. This means slow and regular alternating of all four limbs. As a hint, we hear 4 hits of the paws.

1.2.2 Pace

Both limbs on the same side move at the same time – both right legs move forward and then both left legs do. The dog's movement is swinging, swaying and faltering.

Every dog may pace if it is tired or moving too slow. When evaluating the performance, it is necessary not to confuse pace and trot.

1.2.3 Trot

Increase in speed from a walk is a trot. A trot is the most natural movement for a dog. Limbs work in a faster regular pattern, the movement is more distinctive in action, there is greater advancing and more effective engagement of the rear end.

The handler hears only 2 hits of the paws, in a regular trot 2 and 2 limbs are alternating on the opposite sides of the dog.

1.2.4 Canter

Canter is a continual series of jumps due to powerful rear end action when the hind limbs reach deep under the body, push it forward and the movement is consequently picked up with the thoracic limbs.

1.2.5 Gallop

In gallop the pelvic limbs are deep under the dog's body and paws hit the ground before the thoracic limbs.

1.3 Conditions and requirements for dogs and handlers at dogdancing events

• Dogs of all breeds, with and without pedigree, and mix breeds are allowed to enter events organised by Dogdancing Club Czech Republic (DDCCR). Dogs with cropped ears are not allowed to enter. Ill or injured dogs, bitches in the second half of gravidity, and nursing bitches 49 days after giving birth will be excluded from the event.

- All entered dogs must be healthy and vaccinated to rabies.
- The judges may allow dogs with minor health problems that don't interfere with the competition to participate. In such case, the decision of the judges must be unanimous.
- Participant is obliged to read and follow the Dogdancing regulations.
- For non-competitive class FUN and Progress Awards 1st level the minimum age requirement is 10 months, for competition classes and Progress Awards 2nd and 3rd level the minimum age requirement is 12 months. In both cases the dog must reach the required age on the day of the event at the latest.

• Bitches in season are allowed to enter competitions if agreed by the organisers, they do not participate in the opening ceremony and they perform after performances of all other teams in all divisions and classes. Until then, they have to be kept away from the ring and they are not allowed to come near the ring. Bitches in season may train their routine before performance.

• It's not allowed to participate in an event without the DDCCR Record Book. That applies even for the foreign participants.

- Handler is allowed to enter with more than one dog.
- Handler is allowed to enter the dog in more than one division.
- Dog is not allowed to enter the competition with more than one handler.
- There are no age restrictions for the handlers.
- Handlers are responsible for their dogs and must be in control of them at all time.
- It's the responsibility of the handlers to have a routine suitable for the division and class.
- Each competitor must provide their music in a format as asked by the organiser.

• Participant is required to arrive at the event on time and to be present through the course of the event until the end of the competition and award giving ceremony.

• Participant registered for an event is required to pay the entry fee even if they do not arrive to the event. The entry fee is non-refundable.

• Handler is required to start their routine without unnecessary delay, otherwise judges are eligible to disqualify the team.

• Dogs must have a readable tattooed number or an active microchip – if the organiser isn't able to verify the identification, the dog won't be allowed to enter the Progress Award/Competition.

• Dogs without pedigree must be registered in the Register of dogs without proven parentage and the registration must be confirmed in the Record Book by official DDCCR judge.

• Identity of dogs with FCI pedigree must be verified according to the registration number and microchip number or tattooed number in their pedigree and it must be confirmed in the Record Book by official DDCCR judge. • Dogs with other than FCI pedigree (i.e. ISDS, ASCA) must hand in the Certificate of Registration of dogs without proven parentage.

• Official DDCCR judge verifies the identity of a dog and confirms it in the Record Book on the first event, if it hasn't been done before. If there is a dog with Record Books for more handlers, identity must be confirmed in each Record Book.

1.4 Judges

• Any person older than 21 years who fulfils the conditions to get the licence of DDCCR judge may become a judge.

• Minimum number of judges in a dogdancing competition is 3.

(If the number of participants in official classes in official DDCCR competitions is 10 or less, it is possible to reduce the number of judges from 3 to 2 after the deadline; that doesn't apply to National Championship or Qualification Events.)

• Number of judges in dogdancing Progress awards in divisions MD, HtM and F is 1; in division DwD it is 2.

• RZ judge may not be switched within the same division and class. Different judge may be delegated for each division and class.

• R1-3 judge may not be switched within division and level. Different divisions and different levels of the same division may be judged by different judges.

• Judges have the right to eliminate the team in case of severe violation of the rules, majority of judges must agree on the elimination. They may allow the team to finish the routine.

• Judges are entitled to a break after judging every 20 routines.

• The organiser is required to prepare refreshment for the judges and to cover traveling expenses according to DDCCR regulations.

• Judges are eligible to cancel the event in case of an inappropriate or dangerous footing or in case of any obstacles in the ring.

• Judge is required to arrive at the event in time.

• Judge is required to check the dog's identification at the attendance control. On the first event attended by the team (after effective date of this version of Regulations) the judge verifies the dog's identity with the Register of dogs without proven parentage or FCI pedigree and confirms it in the Record Book, if it hasn't been done before.

• Judges are eligible to ask the handler to proceed with the routine. If the handler does not comply, judges are eligible to disqualify the team.

• Judge is eligible to stop the Progress Award for unwillingness of the dog and elimination may be scored.

• Judge is required to judge Progress Awards and competitions as unbiased as possible.

• Judge is required to judge according to rules of DDCCR with exception of competitions following other rules, such as Qualification Events or special competitions.

• Judge should take in consideration the dog's breed and physical abilities (body constitution).

• Judge's decision is final and handlers must not doubt it. Handler is required to behave in respectful manner. Handler is eligible to submit a protest according to DDCCR rules.

• Judges aren't allowed to judge handlers that are members of their family or that live in the same household. Neither may they judge dogs that belong to these people or their own dogs.

• Judges may participate as handlers in the same event they are judging, if there is another judge who would switch with them.

• Judge is obliged to follow the Regulations for judges.

1.5 Organiser

• The organiser has the right to set the price of the entry fee. Entry fee is non-refundable and the organiser is eligible to ask the participant for paying the fee even if the handler doesn't arrive at the event.

• The organiser specifies the means of payment of the fee, or they can pardon the participant from paying the fee.

• Organiser is allowed to cancel the event or to change the date of the event, at least 4 days in advance. In case of cancelling the event the organiser is required to return the entry fee in full.

• Organiser is allowed to limit number of participants in any division and in any class. This rule does not apply to Qualification Events and Championships.

• Organiser has the right to offer only some divisions.

• Organiser is allowed to cancel a division on the day of the deadline of the registration, if there are 3 or less teams entered.

• Organiser is allowed to ban the bitches in season from the event. This rule does not apply to Qualification Events and Championships.

• Organiser is allowed to let the team train in the performance ring before the event starts.

• Organiser has the right to cancel or stop the event without the compensation claim in case of unpredictable circumstances or unavoidable casualty.

• Organiser is allowed to set the conditions for filing a protest.

• The organiser is required to prepare refreshment for the judges and to cover traveling expenses according to DDCCR regulations

• Organiser is required to adhere to all valid regulations of DDCCR and to documents "How to organise Progress Awards" and "How to organise competitions".

• Organiser is required to be a member of DDCCR in the given year.

• Organiser is required to announce intention of holding an event and ask for delegation of judges. He must submit the event program 1 month before the event at the latest. If the deadline is not met, he won't be allowed to hold the event.

• Organiser is required to ask for rosettes 14 days before Progress Awards event at the latest. Event will be cancelled if he doesn't collect the rosettes in time.

• Organiser is required to videorecord all routines, burn them on DVD (CD) and submit it to DDCCR.

• Organiser is required to send electronic version of "Progress Awards Results and Conductions sheet" or "Competition Results sheet" and "Verifying dog's identity sheet" within 3 days of the event. If he doesn't send the documents in time, he won't be allowed to organise next event.

• Organiser is required to pay conductions within 5 days of the Progress Awards (the date of the payment credited to the account is authoritative). Outstanding amount will increase by 10% for each day of delay.

• Organiser is required to return all unused rosettes and send burned CD (DVD) together with completed Score sheets to the authorized person as stated in the document "How to organise Progress Awards" within 7 days of the Progress Awards. If he doesn't send it in time, he won't be allowed to organise next event.

1.6 Performance ring

• The size of the ring should be from 10m x 12m to 15m x 20m and the measurements must be stated in the event program. If the size of the ring is different, it must be approved by judge appointed by the club committee.

• The ring must have an open entrance at least 50cm wide during the Progress Awards. Dog must be able to leave the ring.

• Performance ring must be visibly marked (marked and bordered from the neighbouring area). The whole ring area must be visible for the judges. The footing in indoor arena must not be slippery. The arena must be properly lighted and sounded. There shouldn't be any obstacles in the ring.

• Spectators aren't allowed in the ring area.

• Teams should use the whole area of the ring in their performance.

• Carrying food or treats in the ring isn't allowed before (if the organiser allows training before the competition) or during the event. Toys and other motivation (such as a clicker)

may be used in the ring only if the organiser allows training in the ring before the start of the event. Non-competitive class FUN is an exception, where the use of treats, toys and other motivation depends on the consideration of the handler. When using treats, team must not contaminate the floor.

• Only the team performing their routine is allowed to enter the performance ring. Other dogs and people must not enter the ring at the same time.

1.7 Dogdancing routines

• Routines should clearly demonstrate the relationship of the dog and the handler, as well as the dog's agility, attention, flexibility and training. It should demonstrate style, genre and flow of the music. This must be done in an accordance with handler's moves and the appropriate division.

• Progress Awards routines must include all compulsory moves given by the Regulations. They must be performed within the required time limit.

• The dog's dignity must be respected during the whole routine.

• The handler may choose to begin and end the routine anywhere in the ring provided both the handler and the dog are present in the ring.

• Dog that is being prepared for its start isn't allowed to be near the performance ring and it must not disturb (especially with barking) the dog, that is currently performing its routine. Violation of this rule may lead to elimination of the team that is disturbing others.

• Handlers should be mindful of their dog's physical abilities and they should not include moves that may be harmful to the dog in the routine. They should also choose music suitable for their routine.

• Verbal and physical cues (body language) are allowed, dogs may be in the physical contact with handlers (mutual touches are allowed), if it's a part of the move or if it's an accidental touch. Handler is not allowed to manipulate with the dog.

• Progress Award 1st level allows the use of body cues. Dog closely following handler's hand will be penalised with the points deduction.

• Body cues in Progress Awards 2nd and 3rd level will be penalised with the points deduction.

• Physical cuing in Competition is allowed, but it should be part of the choreography when performing the routine (this will be considered during evaluation).

• Any barking, whining, squeaking or doing other noise during the performance will be penalised. Only exception is when the barking is clearly a part of the routine.

1.8 Accessories of the dog, handler and props

• Putting clothes on the dogs is not allowed. A collar (regular or decorative) without a leash or a neckerchief or other decoration around the neck that is not bothering or constraining the dog in any way is allowed at the competition. Dogs with long hair in the face may have rubber band above eyes.

• During Progress Awards, dogs must enter the performance ring without any collar (including anti-parasitic collar), harness and any other accessories.

• Costumes are recommended in competitions (appropriate to the routine), judges don't take costumes in consideration in Progress Awards.

• Props are allowed, if they are an integral part of the routine and are not used as training aid - toy; props aren't allowed in Progress Awards.

• It's forbidden to use firearms or to mimic a gunshot. It's allowed to use a dummy of a firearm. Sound of gunshot is allowed if it is a part of the music.

• It's forbidden to use a live prop.

1.9 Record Book

• Handlers are required to apply for a Record Book before their first competition/Progress Awards organised by DDCCR. All instructions are to be found on webpage of the club.

• It's not allowed to enter an event without a Record Book. The handler must hand in the Record Book at the attendance check, otherwise the team isn't allowed to start the performance at the event.

• Handlers are required to hold a Record Book for every dog they enter in an event.

• Record Book in not transferable, if the dog is entered by more than one handler, each handler is required to hold their own Record Book. This rules apply to Progress Awards and competitions alike.

• All acquired competition points and entered Progress Awards are recorded in a Record Book.

1.10 Points evaluation

• Dogdancing competition is judged by 3 judges; each judge may evaluate the routine with a maximum of 30 points, from that 10 points may be awarded for Execution, 10 points for Technical Accuracy, 10 points for Musical Interpretation.

• In case of equal points on the first three places, the decisive factors are: 1) Technique, 2) Impression, 3) Head judge.

• Progress Awards consist of obligatory moves, each of them is awarded with 0 - 3 points. According to the points reached, the team is evaluated with grades "Excellent", "Very Good", "Good" or eliminated. The team is eliminated if one or more elements is scored 0 points.

1.11 Eliminations

• Judges are eligible to eliminate team in case of violation of the rules, majority of judges must agree on the elimination of the team. They may allow the team to finish the routine.

• Reasons for elimination:

1. Unsporting behaviour.

2. Dog fouling in the performance ring at any time during the competition.

3. Using treats in the performance ring, using a toy is allowed only during the training. Noncompetitive category FUN is an exception.

4. The prop is evidently used as a training aid (dog is rewarded with a prop).

5. Aggressive behaviour of a dog.

6. Leaving the ring. Contact with the ring boundary is not considered as leaving the ring. In case of doubt judges will decide in favour of the team.

7. Improper behaviour towards the dog during the whole day of the competition.

8. Disturbing the team in the ring.

9. Disrespectful behaviour towards the judge.

10. The judge is eligible to stop the Progress Award for unwillingness of the dog and the team may be disqualified from the Progress Award.

11. After entering the ring neither the handler nor the dog may leave the ring, unless judges decide otherwise.

12. Not following judges' instructions.

13. The dog has any collar (including anti-parasitic), harness or any other accessories during Progress Awards.

14. The dog is aggressive or fearful during the microchip/tattoo check and it is not possible to verify its identification.

15. Handler is not allowed to use any physical control on the dog before and during the exam (for example, the dog handler must not push or pull the dog to position).

The judges may be informed about the violations stated in articles 1, 2, 3, 5, 7, 8, 11, 13 by another licensed judge or a person with understanding of the rules and regulations that is authorised by judges.

1.12 Aggressive dog behaviour

If the dog is deliberately aggressive to another dog or human 3 times at the official DDCCR Progress Awards/Competitions (for example, the dog leaves the field and attacks another dog/human), it will be distanced for one year from the events. Each incident must be

recorded by the judge in two copies, one being sent to the team and the other placed in the archives of the judges' panel.

2 Dogdancing Competitions

• We recognize 2 main official Dogdancing divisions according to the character of the routine – Freestyle and Heelwork.

• Competitions are divided into two official classes – Beginners and Advanced.

• Organiser may also open non-official categories Fun, Pairs, Children (handlers younger than 15 years), Juniors (handlers younger than 18 years) and Veterans (dogs 8 years old or older).

• Placings in each category is given by acquired points. The team with highest point evaluation wins.

2.1 Dogdancing competition classes

• All official competitions organised by DDCCR are divided into two classes Beginners and Advanced, with the exception of Championships and Qualification events.

• Every team starts in the Beginners class and acquires points for every placement. Points are written down into Record Book, and they qualify the team for Advance class.

• Handlers are required to apply for a Record Book before their first competition and are bounded to hand it in at every event they enter.

• Points for placement: 1st place - 5 points

2nd place - 3 points 3rd place - 1 point

• Team may apply to a delegated member of club committee for a progression to Advanced class after acquiring 6 points, but it may stay in the Beginners class until it acquires 10 points. After that, it is obliged to progress.

• Each division is evaluated independently. Team may compete in Advanced class in Heelwork to Music division but in Beginners class in Freestyle division, if it has less than 10 points in Freestyle.

• The team cannot compete in Beginners class once it progressed to Advanced class in an appropriate division.

• The team may not compete in Beginners class in Heelwork to Music division once it acquired MoD HtM title or is a member of national team in Heelwork to music division. The team may not compete in Beginners class in Freestyle division once it acquired MoD F title or is a member of national team in Freestyle division.

• The team with CoD title is obliged to progress to Advanced class in both HtM and Freestyle divisions.

• It's the responsibility of the handler to have a routine suitable for the entering division.

2.2 Division Heelwork to Music (HtM)

The principle element of Heelwork to Music category is a dog working in one of the ten heel positions (see appendix). The dog should be able to take the position up and remain in it.
Heelwork should be major part of the routine (a minimum of 75% moves in heel positions). Heelwork demonstrates the dog's ability to hold any heel position (see appendix).

- Additional moves (a maximum of 25% freestyle in free position) may be included in the routine, but they should be linked by heelwork.

- The dog is not allowed to move more than 2 metres away from the handler.

2.3 Division Freestyle (F)

- Freestyle allows any moves that aren't in contradiction with physical abilities of the dog, aren't dangerous or are not allowed in training or in performance, in any position and any distance from the handler.

- It is a category that emphasizes rotations, jumps, interactions with props and handler and it's the best category for creating a story, dance involvement of the handler and dramatic

interpretation of the music. List of these moves is long – turns, weaving, figure of eight, sidesteps, walking backward, work of front and rear paws, poses, jumps, roll-overs... - Freestyle routine may include moves in any position. Heelwork as described above is acceptable, but such moves may only take up to 25% of the routine.

Moves intended to demonstrate dog's agility and flexibility with the use of natural dog's movement (it's taken into account that the dog will add a special character to the moves.)
It is necessary to consider dog's individual shape, flexibility and adaptation while including the moves into the routine and their performing.

- Basic Freestyle moves:

- TURNS twists spins the dog is rotating the dog is turning in a closed circle in a spot in any direction; flip – a turn with a jump (salto)
- CIRCLES the dog is moving along a defined circle, its diameter is unlimited and dog may circle around the handler, a prop or alone.
- WEAVING a sequence of switching circular movement or curves around handler's legs or props.
- WALKING BACKWARD with the handler, away from the handler, towards or around the handler or while weaving.
- POSE (positions) the dog is holding a position without a movement, like a stand, sit, down, bow, beg, waving a paw, laying on its back, laying on its side and so on.
- PAW WORK the dog is moving its front or rear legs individually on a cue.
- DISTANCE WORK the dog is working in a significant distance from the handler.
- WORK ON HIND LEGS dancing the dog is balancing only on its hind legs.
- CRAWLING dog is moving in a down position.
- JUMPS dog may jump with a bounce of the handler or a prop, a free jump or bouncing (rocking on rear legs).
- ROLL-OVERS dog is turning in a down position to the left or to the right.

2.4 Non-official categories

• Categories Pairs, Juniors and Veterans aren't divided into neither classes nor divisions. The minimum age of the dog for entering these categories is 12 months (reached on the day of the event at least). Offering of these categories is up to the organiser's decision.

- PAIRS two teams with a handler and a dog each
- CHILDREN handler is younger than 15 years
- JUNIORS handler is older than 15 years but younger than 18 years
- VETERANS dog is 8 year old or older on a day of an event.
- FUN minimum age of the dog is 10 months (on the day of the event)
 - Non-competitive FUN category starts after all other competitive categories are finished.
 - Use of treats, toys and other motivational aids is allowed in FUN category and it depends on the decision of the handler; if using treats, team must not contaminate the floor

3 Progress Awards – General regulations

• Progress Awards are designed to enhance strong foundation in handling the dog, creating a choreography and training through divisions.

• Progress Awards are held in a non-competitive atmosphere, costume of the handler isn't evaluated and there is no placings.

• Dog undertake the Progress Award without any collar (including anti-parasitic), harness or other accessories.

• To pass the Progress Award in every division, dog has to perform all given compulsory moves during the musical accompaniment in a given time limit. It is possible to include other than compulsory moves, which are not evaluated in the Progress Awards, but the time limit has to be adhered to. The team will be eliminated if exceeding the time limit. The measuring of the time starts when the music starts.

• Handler may enter the dog in more than one division.

• It isn't allowed to pass Progress Awards in the same division but different levels in one day.

- A dog cannot be entered into the event with two different handlers.
- Progress Awards in all divisions offer levels 1, 2 and 3, the team begins with the level 1.

• Minimum age limit of the dog for level 1 is 10 months, for levels 2 and 3 the limit is 12 months.

Time limit for PA: Level 1: 45 - 75 second

Level 2: 2 – 3 minutes

Level 3: 3 – 6 minutes

• All compulsory moves are awarded with 0 - 3 points, failure to perform the move (scored a zero) is elimination of the team. The dog's working manner in each move is evaluated.

- Progress Award is passed if the team receives marks "Good", "Very good" or "Excellent".
- The team may enter again at the same level, if it receives "Good" or "Very good".

• For entering the Progress Award at a higher level, the team must pass the Progress Award with "Very good" or "Excellent" marks. The team must pass all appropriate Progress Awards with "Excellent" marks to get MoD title. If the team enters the Progress Award at a higher level, it cannot enter again the Progress Award of the same division at a lower level.

• The handler hands in the music and list of elements in the same order as used in routine, following the instructions of the organiser. Moves must be called the same as in Regulations.

• Handler must specify poses, transition moves and heel positions in the list of elements in their routine.

• Progress Award 1st level allows the use of body cues as well as verbal cues. Dog closely following handler's hand will be penalised with the points deduction. Body cues in Progress Awards 2nd and 3rd level will be penalised with the points deduction.

• Moves may be performed in any order if not specified otherwise.

• Not keeping to the announced order of moves in the routine will be penalised with points deduction in Progress Awards 2nd and 3rd level.

- All Progress Awards are videorecorded, the record is archived for at least one year.
- Dogs barking, whining, squeaking or doing other noise during the routine will be penalised.
- Judges are eligible to re-examine disputable moves after the end of the routine.
- Props are not allowed in Progress Awards.
- It's not allowed to repeat the Progress Award that the team failed at the same event.

• It is not allowed to change R1, R2 and R3 judges during judging one division and one level. Other levels of one division may be judged by different judges.

• The direction of movement always refers to the dog, gait changes are always specified for the given Progress Award.

3.1 Titles given in Progress Awards

- For Dogdancing Progress Awards passed with Excellent team receives following titles:
 - *MoD MD* Master of Dogdancing of division Musical Dressage if the team passes all Musical Dressage Progress Awards
 - *MoD HtM* Master of Dogdancing of division Heelwork to Music if the team passes all Heelwork to Music Progress Awards
 - MoD F Master of Dogdancing of division Freestyle if the team passes all Freestyle Progress Awards
 - MoD DwD Master od Dogdancing of division Dances with Dogs if the team passes all Dances with Dogs Progress Awards
 - MoD 1 Master of Dogdancing 1st level if the team passes all Progress Awards 1st level of all divisions
 - MoD 2 Master of Dogdancing 2nd level if the team passes all Progress Awards 2nd level of all divisions

- *MoD 3* Master of Dogdancing 3rd level if the team passes all Progress Awards 3rd level of all divisions
- CoD Champion of Dogdancing if the team passes all of 12 Dogdancing Progress Awards

4 Progress Awards Division MD - Musical Dressage

4.1 MD1 (Musical Dressage 1st level)

4.1.1 Content:

Forward trot (2 elements) Backward movement (1 element) Circular trot (2 elements) Sideways movement (1 element) Serpentines (1 element) Pivot (1 element) Choreography

4.1.2 Comments on execution of the Progress Award

• Forward trot - minimum of 12 steps of the handler, while the dog trots in any positions relative to the handler; this element must be used twice.

• Backward movement - one element, when the dog walks backward in a straight line at least 8 steps of the handler in any position relative to the handler. Walking backward on just hind legs isn't allowed.

• Circular trot - the dog trots in a circle with any diameter; this element must be used twice, once in clockwise direction, once in anti-clockwise direction.

• Sideways movement - one element when the dog moves sideways at least 4 steps of the handler, the dog may be in any position relative to the handler.

• Serpentines - one element, the dog trots on a snake-like line (see appendix) in any position relative to the handler with the minimum of 4 changes of curve direction.

• Pivot - one element when the dog is pivoting around axis through his front or rear legs at least 180° right or left, the dog may be in any position relative to the handler

• Choreography - timing (it's required to choose a music appropriate to the dog's movement)

4.1.3 Evaluation:

Good: 9 – 17.5 points Very good: 18 – 23.5 points Excellent: 24 - 27 points

4.2. MD 2 (Musical Dressage 2nd level)

4.2.1 Content:

Forward trot (1 element) Forward movement (1 element) Backward movement (2 elements) Circular trot (2 elements) Sideways movement (2 elements) Serpentines (1 element) Pivot (2 elements) Choreography

4.2.2 Comments on execution of the Progress Award

• Forward trot - minimum of 12 steps of the handler while the dog trots in any positions relative to the handler.

• Moving forward - one element when the dog is moving in any other gait than a trot in any relative position to the handler, 12 steps of the handler at the minimum.

• Backward movement - one element, when the dog walks backward in a straight line at least 8 steps of the handler. One element is backward movement in a heel position from 1 to 4 (see appendix). Second element is backward movement in a straight line at least 8 steps of the handler in a free position. Walking backward on just hind legs isn't allowed.

• Circular trot - one element of trotting in a shape of eight in heel position from 1 to 4 (see appendix).

• Circular trot - one element of two closed circles, each in a different direction (clockwise and anti-clockwise), dog is in free position.

• Sideways movement - two elements of the dog walking sideways at least 8 steps of the handler in any position relative to the handler, once the dog is moving to its left, once to its right.

• Serpentines - one element, the dog trots on a snake-like line (see appendix) in free position to the handler with the minimum of 8 changes of curve direction

• Pivot - two elements when the dog is pivoting around axis through his front or rear legs at least 360° right or left, the dog may be in any position relative to the handler

- Choreography
 - timing rhythm of the music should be chosen appropriately to the speed and rhythm of dog's movement
 - music interpretation the routine should reflect the dynamics and flow of the music
 - phrasing phrases of the routine reflect the phrasing of the music
 - space creativity creative design of the routine in the ring

4.2.3 Evaluation:

Good: 15 – 28.5 points Very good: 29 – 37.5 points Excellent: 38 - 45 points

4.3 MD 3 (Musical Dressage 3nd level)

4.3.1 Content:

Forward movement (4 elements) Backward movement (2 elements) Round (2 elements) Square (1 element) Weaving (1 element) Square with pivots (1 element) Choreography

4.3.2 Comments on execution of the Progress Award

• Moving forward – the minimum of 12 steps of the handler; twice in two different heel positions from 1 to 8 (see appendix), twice in free position. The dog has to trot in three from the total of four elements and in the fourth element it has to move in a different gait than a trot.

• Backward movement – the minimum of 12 steps of the handler; one element, when the dog walks backward in any heel position from 1 to 4 (see appendix). Second element is walking backward in free position. One element is performed in a straight line, one in a closed circle. Walking backward on just hind legs isn't allowed.

• Round – one element of trotting around the handler in free distant position for at least one closed circle in any direction. The handler may face the dog for the whole time, the dog does not have to trot behind handler's back. Second element of trotting two closed circles around the handler in free close position, each in a different direction (clockwise and anti-clockwise), the dog has to trot behind handler's back.

• Square – the team is moving in a square shape (see appendix) with sides the minimum length of 4 handler's steps, both the handler and the dog are facing the same way, the dog may be in any position relative to the handler.

• Weaving – the dog is weaving through handler's legs the minimum of 8 handler's steps in a fluent rhythm, the dog must trot the whole time; the handler must move in a straight line, steps to the side aren't allowed.

• Square with pivots – one element of the team moving in a square shape (see appendix) with sides the minimum length of 4 handler's steps, both the handler and the dog are facing the same way, in each corner the team performs an exactly 360° pivot; the dog may be in any position relative to the handler.

- Choreography
 - timing rhythm of the music should be chosen appropriately to the speed and rhythm of dog's movement
 - music interpretation the routine should reflect the dynamics and flow of the music
 - phrasing phrases of the routine reflect the phrasing of the music
 - space creativity creative design of the routine in the ring
 - posture handler is moving in natural way and doesn't help the dog by his/her movement
 - variability of the choreography choreography is composed of several distinguishable parts

4.3.3 Evaluation:

Good: 17 – 33.5 points Very good: 34 – 42.5 points Excellent: 43 - 51 points

5 **Progress Awards Division HtM - Heelwork to Music**

5.1 HtM 1 (Heelwork to Music 1st level)

5.1.1 Content

Forward movement (2 elements) Circular movement (2 elements) Pivot (2 elements) Paw moves (1 element) Turns (1 element) Weaving (1 element) Choreography

5.1.2 Comments on execution of the Progress Award

• Forward movement - at least 12 steps of the handler, dog is in the heel position; this element must be used twice, second element is a minimum 12 steps of the handler, it must be performed in a different heel position and pace of the handler than the first one. Heel positions 9 and 10 (see appendix) aren't allowed.

• Circular movement - element of the circle in a heel position; this element must be used twice, one in a clockwise direction, one in an anti-clockwise direction in the same heel position as the previous circle. Heel positions 9 and 10 (see appendix) aren't allowed.

• Pivot - one element when the dog is in heel position 1 or 3 (see appendix) pivoting around axis through his front or rear legs at least 180° and one element when the dog is in heel position 2 or 4 (see appendix) pivoting around axis through his front or rear legs at least 180°.

• Paw moves - one element of the minimum of 2 paw moves (front or rear), left, right or both alternatively in any position relative to the handler.

 Turns - one element of 2 turns in one direction (turns must be performed consecutively). the dog must be in a heel position.

• Weaving - at least 4 steps of the handler, the dog is weaving with its whole body through the handler's legs, and both are walking forward facing the same direction.

 Choreography - timing (the rhythm of the chosen music should match the speed and rhythm of the dog's movement).

5.1.3 Evaluation:

Good: 10 – 18.5 points Very good: 19 – 24. 5 points Excellent: 25 - 30 points

5.2 HtM 2 (Heelwork to Music 2nd level)

5.2.1 Content:

Forward movement (2 elements) Serpentines (2 elements) Pivot (2 elements) Sideways movement (1 element) Backward movement (2 elements) Weaving (1 element) Choreography

5.2.2 Comments on execution of the Progress Award

Forward movement – at least 12 steps of the handler, dog is in the heel position; this element must be used twice. First element is in a heel position 1 to 4 (see appendix) and second element must be in a heel position 5 to 8 (see appendix) at a different pace of the handler. The dog is walking forward in heel position 5 to 8.

Serpentines - one element, the dog moves on a snake-like line in the heel position 1 and

used twice, one in the heel position 1 and second in the heel position 2. Both elements MUST BE PERFORMED CONSECUTIVELY.

• Pivot – one element when the dog is in heel position 1 or 3 (see appendix) pivoting around axis through his front or rear legs at least 360° and one element when the dog is in heel position 2 or 4 (see appendix) pivoting around axis through his front or rear legs at least 360°.

• Sideways movement – one element for the minimum of 8 steps of the handler sideways in the heel position 1 or 3 (see appendix) and one element for the minimum of 8 steps of the handler sideways in the heel position 2 or 4 (see appendix). Both elements MUST BE PERFORMED CONSECUTIVELY.

• Backward movement – the minimum of 8 steps of the handler. This element must be used twice, once in the heel position 1 or 3 (see appendix) and once in the heel position 2 or 4 (see appendix). Walking backward on just hind legs isn't allowed.

• Weaving – at least 8 steps of the handler, the dog is weaving with its whole body through the handler's legs, the handler is walking backward, and the dog is walking forward.

- Choreography
 - timing the rhythm of the chosen music should match the speed and rhythm of the dog's movement
 - music interpretation the routine should reflect the dynamics and flow of the music
 - · phrasing phrases of the routine reflect the phrasing of the music
 - space creativity creative design of the routine in the ring

5.2.3 Evaluation:

Good: 14 – 27.5 points Very good: 28 – 35.5 points Excellent: 36 - 42 points

5.3 HtM 3 (Heelwork to Music 3nd level)

5.3.1 Content:

Forward movement (3 elements) Backward movement (2 elements) Circular movement (1 element) Pivot (1 element) Square (2 elements) Weaving (1 element) Free selection (4 elements) Choreography

5.3.2 Comments on execution of the Progress Award

• Forward movement – at least 12 steps of the handler, dog is in the heel position. In one element, the movement is accompanied by one turn. Second element for the minimum of 12 steps of the handler is in a different heel position and is accompanied by a circle around the handler. Third element for the minimum of 12 steps of the handler is in a different heel position and pace of the handler.

• Backward movement in a heel position – the minimum of 12 steps of the handler in a heel position that wasn't used as a forward movement. Second element for the minimum of 12 steps of the handler in a heel position that wasn't used as a forward movement must be performed in a circular shape. Both the handler and the dog are facing the same direction. Heel positions 9 and 10 (see appendix) aren't allowed.

• Circular movement – one element of the shape of eight in a heel position that wasn't used in forward movement.

• Pivot – one element of the shape of eight in a heel position. The pivot is performed in such way that both the handler and the dog are turning from one heel position to the next one and then back again. They are facing each other in the middle of the movement to the next heel position. The dog is performing 2 pivots, each 180° long. It still must be pivoting around axis through his front or rear legs.

• Square – one element of the team moving in a square shape (see appendix) with sides the minimum length of 4 handler's steps. Both the handler and the dog are facing the same way, the dog may be in any heel position. Second element of the team moving in a square shape (see appendix) with sides the minimum length of 4 handler's steps. Both the handler and the dog are facing the same way, the dog must be in a different heel position. In each corner the team performs an exactly 360° pivot.

• Weaving - at least 8 steps of the handler, the dog is weaving with its whole body through the handler's legs backwards.

• Free selection - 4 elements selected from moves: moves on hind legs (without a physical contact with the handler), crawling, jumps, roll-overs or compulsory moves from the MD 3 Progress Award. Each element must consist of a different move.

Choreography

- timing the rhythm of the chosen music should match the speed and rhythm of the dog's movement
- music interpretation the routine should reflect the dynamics and flow of the music
- phrasing phrases of the routine reflect the phrasing of the music
- space creativity creative design of the routine in the ring
- posture handler is moving in natural way and doesn't help the dog by his/her movement
- variability of the choreography choreography is composed of several distinguishable parts

5.3.3 Evaluation:

Good: 20 - 39.5 points Very good: 40 - 51.5 points Excellent: 52 - 60 points

6 Progress Awards Division F - Freestyle

6.1 F1 (Freestyle 1st level)

6.1.1 Content: Paw moves (1 element) Turns (2 elements) Weaving (1 element) Pose (2 elements) Round (1 element) Backward movement (1 element) Choreography

6.1.2 Comments on execution of the Progress Award

• Paw moves – one element; the minimum of 4 left and right paw movements alternately in a free close position.

• Turns – at least 4 turns performed consequently, at least two in each direction. This element must be used twice.

• Weaving – at least 8 steps of the handler, the dog is weaving with its whole body through his/her legs, and both the dog and the handler are going forward.

• Pose – the dog holds a pose without a move for at least 4 beats of the music in free close position. This element must be used twice, a different pose must be used each time. In the first level poses sit, down and stand are allowed, but they must be performed absolutely accurately (see appendix). The dog may lean on the handler, but the handler must not hold it. The dog is allowed to take the pose up before the music starts.

• Round – one element when the dog runs (walks) around the handler in free close position for at least one closed circle, the dog must run behind handler's back.

• Backward movement – one element when the dog walks backward in a straight line for at least 4 handler's steps. The dog is in any position relative to the handler. Walking backward on just hind legs isn't allowed.

- Choreography
 - Timing the rhythm of the chosen music should match the speed and rhythm of the dog's movement
 - Use of the ring space the team uses the whole space of the ring

6.1.3 Evaluation

Good: 10 – 18.5 points Very good: 19 – 24.5 points Excellent: 25 - 30 points

6.2 F 2 (Freestyle 2nd level)

6.2.1 Content

Paw moves (2 elements) Turns (2 elements) Pose (2 elements) Weaving (1 element) Round (1 element) Backward movement (1 element) Free selection (2 elements) Choreography

6.2.2 Comments on execution of the Progress Award

• Paw moves – the minimum of 4 left and right paw movements alternately; the element must be used twice, once in a free close position, second in free distant position.

• Turns – at least 8 turns performed consequently, at least 4 in each direction. The dog must return to the starting position after each turn. This element must be used twice, once in free close position, second in free distant position.

• Pose – the dog holds a pose without a move for at least 4 beats. The element is used twice, both times in free distant position, a different pose must be used each time. Poses sit, down (down position with head on the floor isn't allowed neither, see appendix) and stand aren't allowed in 2nd level. If the pose is the first movement of the routine, the dog has to take the pose up in free distant position after the music starts.

• Weaving – at least 8 steps of the handler, the dog is weaving with its whole body through his/her legs, the handler is going backward, and the dog is going forward.

• Round – one element when the dog runs (walks) around the handler in free distant position for at least one closed circle in any direction. If the handler uses body cues, the distance is measured from closest body part of the handler. The handler may face the dog for the whole time, the dog does not have to run behind handler's back.

• Backward movement – one element when the dog walks backward in a straight line for at least 3 meters away from the handler. The movement of the dog must be performed without disrupting.

• Free selection – 2 elements selected from moves: crawling, jumps, roll-overs or compulsory moves from the MD 2 Progress Award. Each element must consist of a different move.

- Choreography
 - Timing the rhythm of the chosen music should match the speed and rhythm of the dog's movement.
 - Music interpretation the routine should reflect the dynamics and flow of the music.
 - Phrasing phrases of the routine reflect the phrasing of the music.
 - Space creativity creative design of the routine in the ring.

6.2.3 Evaluation

Good: 15 – 28.5 points Very good: 29 – 37.5 points Excellent: 38 - 45 points

6.3 F 3 (Freestyle 3rd level)

6.3.1 Content

Paw moves (2 elements) Turns (1 element) Weaving (1 element) Work at the distance (2 elements) Backward movement (1 element) Free selection (4 elements) Choreography

6.3.2 Comments on execution of the Progress Award

• Paw moves – the minimum of 4 left and right paw movements alternately while the dog is moving; the element must be used twice.

• Turns – at least 8 turns performed consequently and alternately left and right while the handler is moving.

• Work at the distance – the dog is sent to the free distant position twice, each time for two moves chosen from following: paw moves, turns, poses (only one pose can be used, the dog holds a pose without a move for at least 4 beats), round (the handler may face the dog for the whole time, the dog does not have to run behind handler's back), roll-overs, moves on hind legs, jumps (for example, the dog is sent to free distant position, it does a pose and a turn, it is recalled, sent again and it does a pose and a turn again). This element must be used twice, moves must be different the second time. The dog does 4 different moves (i.e. movement around the handler, pose, turns, paw moves), every move can be used only once while working at the distance. Work at the distance should not be interrupted by other exercises (i.e. turn, roll-over, pose) unless it's clear that they belong there.

• Weaving – at least 8 steps of the handler, the dog is weaving with its whole body through handler's legs backward.

• Backward movement – one element when the dog walks backward in a straight line to a free distant position and then it backs again towards the handler

• Free selection – 4 elements selected from moves: moves on hind legs, crawling, jumps, roll-overs or compulsory moves from the MD 3 Progress Award. Each element must consist of a different move.

- Choreography
 - Timing the rhythm of the chosen music should match the speed and rhythm of the dog's movement.
 - Music interpretation the routine should reflect the dynamics and flow of the music.
 - Phrasing phrases of the routine reflect the phrasing of the music.
 - Space creativity creative design of the routine in the ring
 - Posture handler is moving in natural way and doesn't help the dog by his/her movement.
 - Variability of the choreography choreography is composed of several distinguishable parts.

6.3.3 Evaluation

Good: 17 – 33.5 points Very good: 34 – 42.5 points Excellent: 43 - 51 points

7 Progress Awards Division DwD - Dances with Dogs

7.1 DwD 1 (Dances with Dogs 1st level)

7.1.1 Content

1st step figure (2 elements) 2nd step figure (2 elements) 3rd step figure (2 elements) dog's moves from the 1st level of MD, HtM or F (4 elements) synchronised moves (2 elements) choreography

7.1.2 Comments on execution of the Progress Award

• Step figure - the handler performs three different dance figures, each for the minimum of twice 8 beats (two elements of the figure may be scheduled one after another, this means 16 beats of one figure, but it's not a requirement). The handler must not use walk or trot as a dance figure.

• Dog's moves - four different elements of a free selection from moves of divisions MD, HtM or F 1st level. Three of them must be performed during step figures, one element is performed out of step figures. All moves must be performed in the full range as in the Progress Award it is chosen from.

• Synchronized moves - a sequence of the minimum of 8 beats when the dog and the handler perform a synchronized move that is identical during the whole time. This element must be used twice, each of them must be different (the team will perform two different synchronized moves). Synchronized moves are described in appendix 11 of this document.

- Choreography
 - Use of the ring space the team uses the whole space of the ring

7.1.3 Evaluation

Good: 13 – 24.5 points Very good: 25 – 32.5 points Excellent: 33 - 39 points

7.2 DwD2 (Dances with Dogs 2nd level)

7.2.1 Content:

1st step figure (2 elements) 2nd step figure (2 elements) 3rd step figure (2 elements) 4th step figure (2 elements) synchronised moves (4 elements) transition moves (2 elements) dog's moves from the 2nd level of MD, HtM or F (6 elements) choreography

7.2.2 Comments on execution of the Progress Award

• Step figure - the handler performs four different dance figures, each for the minimum of twice 8 beats (two elements of the figure may be scheduled one after another, this means 16 beats of one figure, but it's not a requirement). The handler must not use walk or trot as a dance figure.

• Synchronized moves - a sequence of the minimum of 8 beats when the dog and the handler perform a synchronized move that is identical during the whole time. This element must be used four times, each of them must be different (the team will perform four different synchronized moves). Synchronized moves are described in appendix 11 of this document.

• Transition moves - a flowing transition between two moves for maximum of 6 beats (short move that eases the link between two elements). This element must be used twice, each time a different move must be used.

• Dog's moves - six different elements of a free selection from moves of divisions MD, HtM or F 2nd level. Four of them must be performed during step figures, two elements are performed out of step figures. All moves must be performed in the full range as in the Progress Awards they were chosen from.

- Choreography
 - Timing the rhythm of the chosen music should match the speed and rhythm of the dog's movement.
 - Music interpretation the routine should reflect the dynamics and flow of the music.
 - Phrasing phrases of the routine reflect the phrasing of the music.
 - Space creativity creative design of the routine in the ring.

7.2.3 Evaluation

Good: 24 – 49.5 points Very good: 50 – 59.5 points Excellent: 60 - 72 points

7.3 DwD3 (Dances with Dogs 3rd level)

7.3.1 Content:

first musical part - step figure (2 elements) second musical part - step figure (2 elements) third musical part - step figure (2 elements) dog's moves from the 3rd level of MD, HtM or F (8 elements) synchronised moves (6 elements) transition moves (6 elements) choreography

7.3.2 Comments on execution of the Progress Award

• Step figure - there must be three recognizable musical parts in the routine. In each part the handler performs two different step figures with appropriate moves of the body and arms, each for the minimum of 16 beats of the music. Six different step figures will be performed overall. The handler must not use walk or trot as a dance figure.

• Dog's moves - eight different elements of a free selection from moves of divisions MD, HtM or F 3rd level. Six of them must be performed during step figures, two elements are performed out of step figures. All moves must be performed in the full range as in the Progress Awards they were chosen from.

• Synchronized moves - a sequence of the minimum of 12 beats when the dog and the handler perform a synchronized move that is identical during the whole time. This element must be used six times, each time a different move. Synchronized moves are described in appendix 11 of this document.

• Transition moves - a flowing transition between two moves for maximum of 6 beats (short move that eases the link between two elements). This element must be used six times, each time a different move must be used.

- Choreography
 - space creativity creative design of the routine in the ring
 - timing the rhythm of the chosen music should match the speed and rhythm of the dog's movement
 - music interpretation the routine should reflect the dynamics and flow of the music
 - phrasing phrases of the routine reflect the phrasing of the music
 - energy spontaneity of the routine
 - posture handler is moving in natural way and doesn't help the dog by his/her movement
 - variability of the choreography choreography is composed of several distinguishable parts

7.3.3 Evaluation

Good: 33 – 60.5 points Very good: 61 – 84.5 points Excellent: 85 - 99 points

8 Appendix

Figure 1: A schematic example of dog's movement in the performance ring during the move "Serpentines".


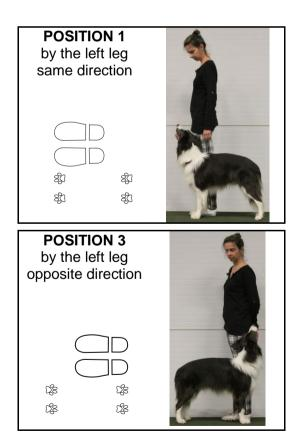
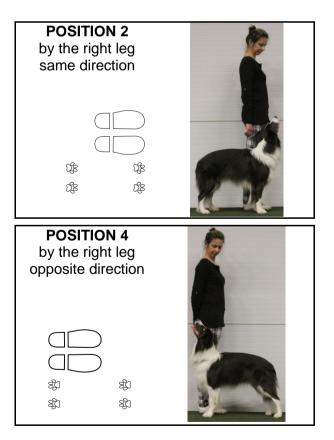


Figure 2: Heelwork positions – 10 heelwork positions.

- 1. position by the left leg of the handler facing the same direction
- 2. position by the right leg of the handler facing the same direction
- 3. position by the left leg of the handler facing the opposite direction
- 4. position by the right leg of the handler facing the opposite direction
- 5. position in front sideways to the handler facing the right leg
- 6. position in front sideways to the handler facing the left leg
- 7. position behind sideways to the handler facing the right leg
- 8. position behind sideways to the handler facing the left leg
- 9. position between handler's legs facing the same direction
- 10. position between handler's legs facing the opposite direction





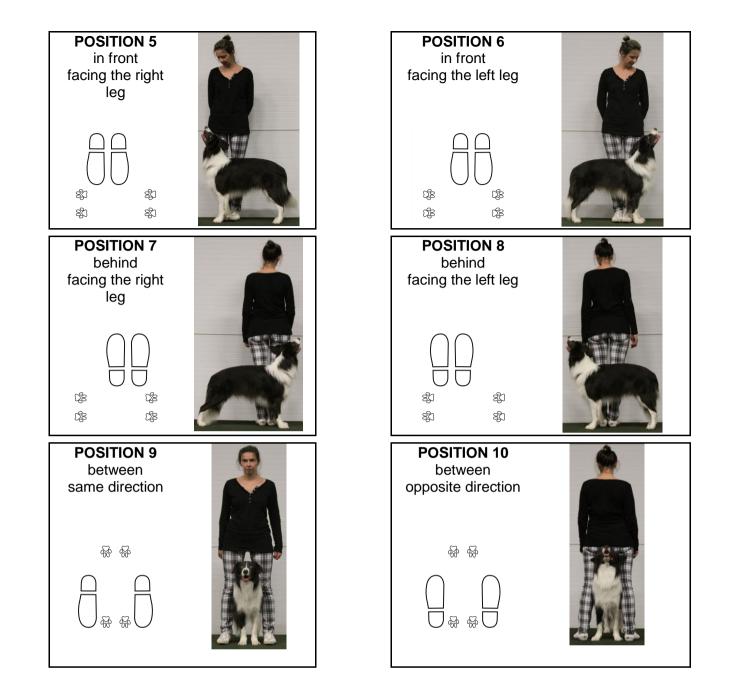


Figure 3: Down (dog is not allowed to lay on its hip), sit and stand



Figure 4: An example of "square" - dog in heel position no. 1

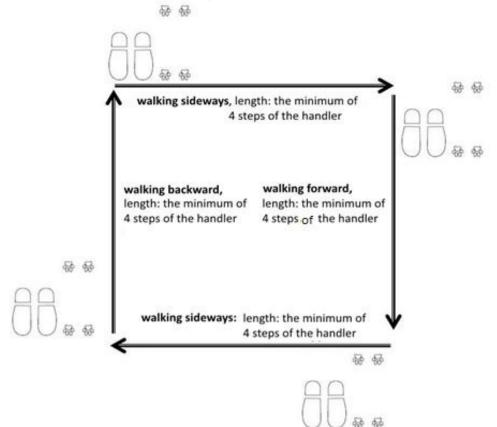
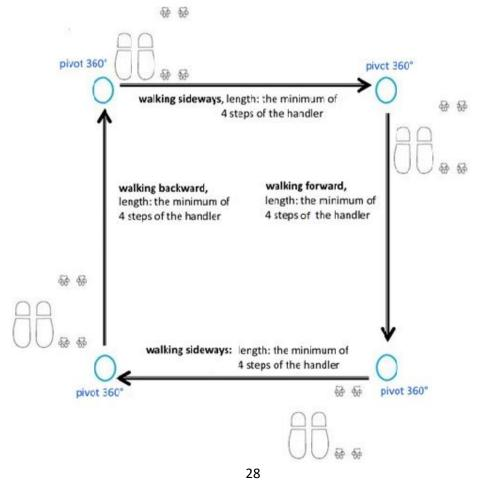


Figure 5: An example of "square with pivots" - the dog is in heel position no. 1



9 Synchronized moves

General rules

distinctive differences in frequency of the dog's and handler's moves aren't allowed
dog's pose (sit, down...) and dog's position relative to the handler (in front of the handler, sideways to the handler...) depends on the decision of the handler, unless specified otherwise; chosen position must remain the same during the whole synchronised move
it's necessary to synchronize the direction of the moves

- > it is possible to either keep the same direction or to mirror it (for example both the dog and the handler lift left paw/hand or one lifts left and the other right; both the dog and the handler turn right or one turns right and one left).

-> the choice of the direction must remain the same during the whole performance of the synchronised move

-> in the paw moves it is necessary to keep the synchronization of the handler's movement (for example if the dog is scratching with only one paw, the handler scratching with only one hand/leg).

1. Turns

Dog: turns around its axis for a 360° turn. It may not jump, sit or lay down during the move. Handler: turns around his/her axis for a 360° turn.

Synchronization: synchronization of the direction.

2. Lifting front paws

Dog: lifting one or both paws. It may lift the paws while moving as well. Handler: lifts hands or legs.

Synchronization: synchronization of the movement.

3. Lifting hind paws

Dog: lifting one or both paws. It may lift the paws while moving as well. Handler: lifts hands or legs.

Synchronization: synchronization of the movement.

4. Roll-overs

Dog: rolls-over in the down position, the dog has to return to the original position. The dog is not allowed to stand or sit between the rolls.

Handler: rolls-over in the down position, he/she has to return to the original position. Synchronization: synchronization of the direction.

5. Jumps

Dog: all 4 paws must leave the ground. Handler: jumps up.

6. Shame

Dog: putting one or both paws alternating or at once on its muzzle. Handler: putting one or both hands alternating or at once on his/her face. Synchronization: synchronization of the movement.

7. Scratching the floor

Dog: scratching with front or rear paws on the floor. It may scratch with either both paws or only one.

Handler: scratching with hands or legs on the floor.

Synchronization: front paws - hands, rear paws - legs. Synchronization of the movement.

8. Crossing paws

Dog: crosses paws one over another. Handler: crosses legs or arms. Synchronization: synchronization of movement and direction.

9. Limping

Dog: uses only three legs while walking. Handler: jumps on one leg.

10. Nodding head up/down

Dog: nodding head in the air, it's not allowed to put it down on the floor. Handler: nodding head in the air.

11. Turning head left/right ("saying no")

Dog: turning head to the right and left or just one side. Handler: turning his/her head. Synchronization: synchronization of the direction.

12. Sit - Beg

Dog: switching between poses sit and beg (lifting front paws in a sitting position). Handler: switching between sitting or kneeling with hands on the floor and straightening up with hands off the floor.

13. Walking sideways

Dog: in any position but heel position 5 - 10. It moves sideways in only one direction or it changes the direction during the move.

Handler: handler moves sideways in just one direction or he/she changes the direction during the move.

Synchronization: if the dog crosses its paws, the handler crosses his/her legs. If the dog doesn't cross its legs, neither does the handler. Synchronization of the direction.

14. Crawling

Dog: dog is crawling in a down position forward or backward, the direction mustn't change during the move.

Handler: crawling forward or backward on the ground. Synchronization: both must crawl in the same direction.

15. Walking backward (away from each other)

Dog: in front of the handler, walking backward in a straight line. Handler: walking backward in a straight line.

Synchronization: dog and handler walking backward away from each other.

10 Closing remarks

These rules and regulations are valid for all events organised in the Czech Republic under the patronage of DDCCR and take effect from 1. 1. 2019.